







DROP DOWN DRILLING PLANS WITH KIMANA HINGE

COMPACT CONFIGURATOR:

















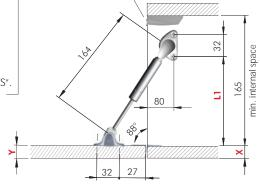


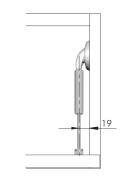
L 164 mm





For details refer to section "PUSH CATCHES & MAGNETIC CATCHES"





Cabinet (X)		Door (Y)		L1
16 mm	4 mm	16 mm	2 mm	117
16 mm	4 mm	19 mm	-	119
18 mm	2 mm	18 mm	-	117
19 mm	-	16 mm	2 mm	113
19 mm	-	19 mm	-	115
20 mm	-	20 mm	-	115

For Kimana and adapter details refer to section "HINGES".

adapter available adapter available in various thicknesses in various thicknesses

L 244 mm

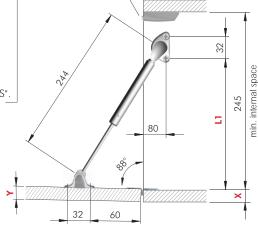


Magnet K Lock visible or invisible



K Push Tech 20 mm - With magnet - Visible or invisible

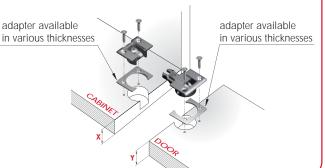
For details refer to section "PUSH CATCHES & MAGNETIC CATCHES".



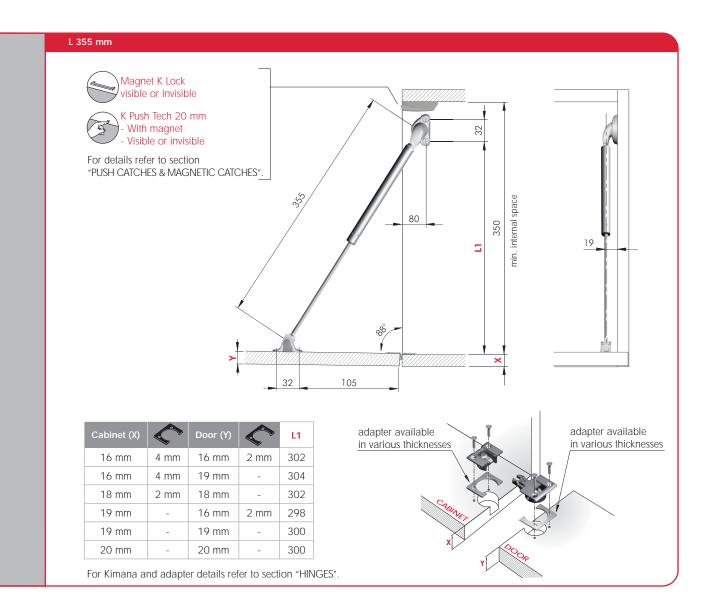
Cabinet (X)		Door (Y)		L1
16 mm	4 mm	16 mm	2 mm	197
16 mm	4 mm	19 mm	-	199
18 mm	2 mm	18 mm	-	197
19 mm	-	16 mm	2 mm	193
19 mm	-	19 mm	-	195
20 mm	-	20 mm	-	195

For Kimana and adapter details refer to section "HINGES".













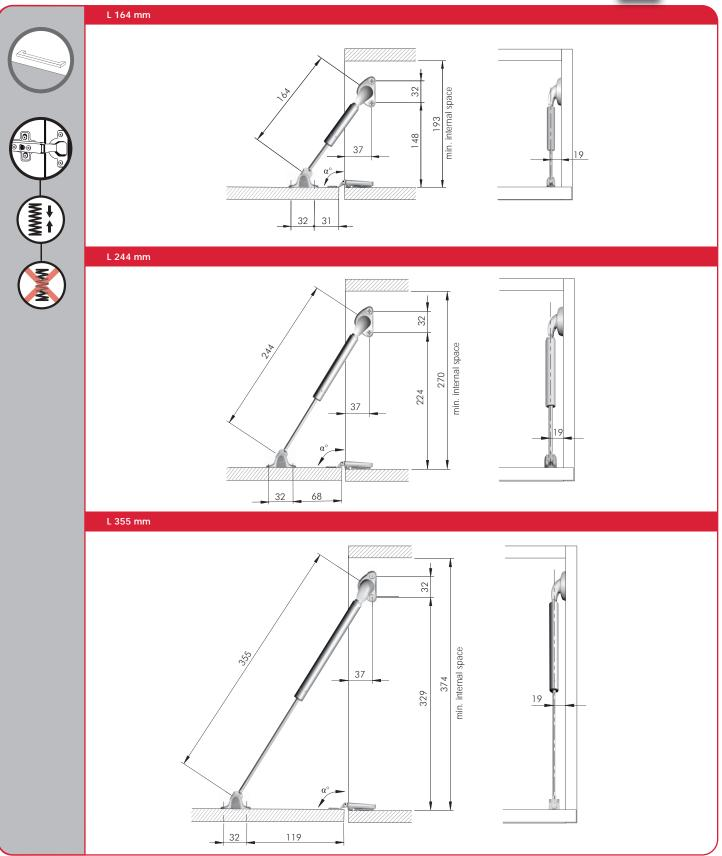


DROP DOWN DRILLING PLANS WITH STANDARD HINGES OPENING WITH HANDLE

COMPACT CONFIGURATOR:







The dimensions of the drilling plans refer to carcases which use *standard sprung hinges* and mounting plates 0 mm. Please note that the α° opening angle shown data is purely indicative. It varies with respect to the hinge brand and adjustment carried out.









DROP DOWN DRILLING PLANS WITH STANDARD HINGES PUSH TO OPEN

COMPACT CONFIGURATOR:

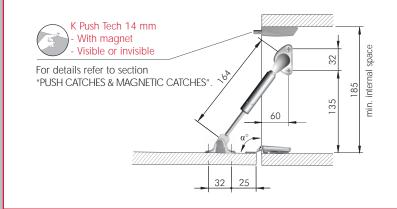


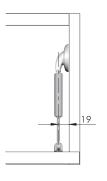








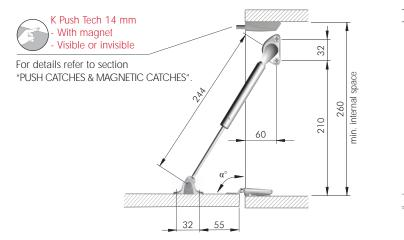






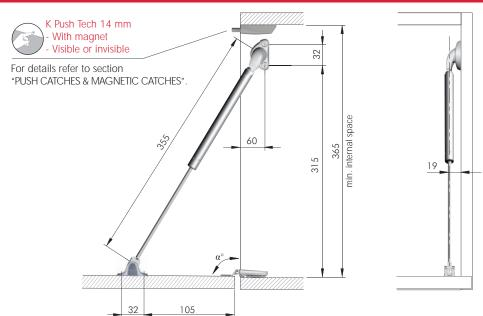
L 244 mm

L 164 mm





L 355 mm



The dimensions of the drilling plan refer to carcases which use standard unsprung hinges and mounting plates 0 mm. Please note that the α° opening angle shown data is purely indicative. It varies with respect to the hinge brand and adjustment carried out.







Please note that utilization with standard sprung hinges and K Push Tech with buffer is also possible. In such case, after the door is initially released by K Push Tech, a manual opening approx. 7cm is required (in order to win the spring resistance). Consequently, the door will automatically open to the fullest. For details refer to section "PUSH CATCHES & MAGNETIC CATCHES".





DROP DOWN DRILLING PLANS WITH FLAP HINGE

















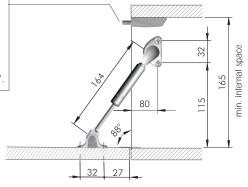


Magnet K Lock visible or invisible



K Push Tech 20 mm With magnet Visible or invisible

For details refer to section "PUSH CATCHES & MAGNETIC CATCHES".









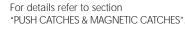


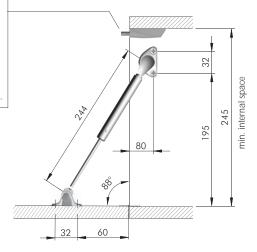
Magnet K Lock visible or invisible



K Push Tech 20 mm With magnet











L 355 mm



Magnet K Lock visible or invisible



K Push Tech 20 mm With magnet - Visible or invisible

For details refer to section "PUSH CATCHES & MAGNETIC CATCHES".

32 internal space 80 105







COMPACT BRACKETS

