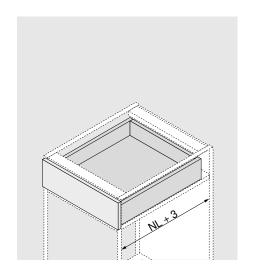


# 560H locking device feature - full extension - integrated TIP-ON



- Concealed TANDEM full extension for wooden drawers with a panel thickness of 11 to 16 mm
- Includes integrated TIP-ON motion technology the mechanical opening system
- Low-friction cylindrical nylon rollers ensure a feather-light glide
- Tool-free height adjustment via a locking device
- Tool-free integrated front tilt adjustment
- Integrated tool-free depth adjustment
- Recommendation: optional TIP-ON synchronisation for secure triggering even with wide fronts



# **Ordering information**

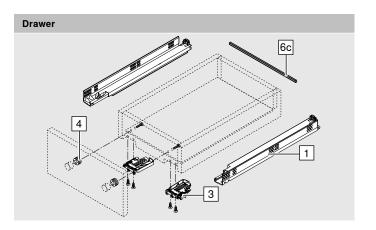
1	Runners left/right		
	Nominal length NL mm	Load bearing capacity 30 kg	
	250	560H2500T	
	270	560H2700T	
	300	560H3000T	
	320	560H3200T	
	350	560H3500T	
	380	560H3800T	
	400	560H4000T	
	420	560H4200T	
	450	560H4500T	
	480	560H4800T	
	500	560H5000T	
	520	560H5200T	
	550	560H5500T	
	600	560H6000T	
Integrated TIP-	ON		

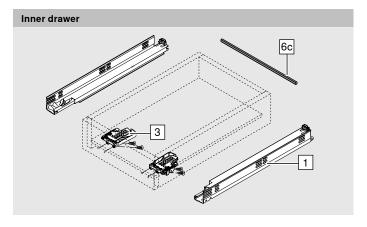
3	Locking device left/right	
	Nylon/zinc	
	Orange	T51.1700.04
	With height adjustment	
	Order left and right	

# Accessories

4	Front adjuster	
	Nylon	
	Natural	295.1000

6c	TIP-ON synchronisation linkage		
	Cabinet width KB (mm)	Version	
	Up to 1200	Profile linkage	T57.1140S
	For cutting to size We recommend the use of a synchronisation linkage for every cabinet width. Cutting dimensions: internal cabinet width LW – 31 mm		







# 560H locking device feature - full extension - integrated TIP-ON

### **Planning**

