K12 system & K12 system ADJ





DROP DOWN DRILLING PLANS WITH KIMANA HINGE









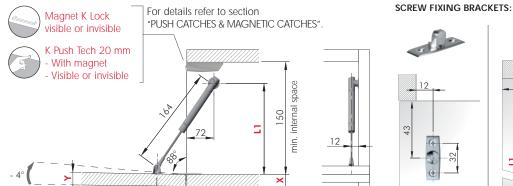












Opening angle adjustment is possible only with K12 SYSTEM ADJ version.

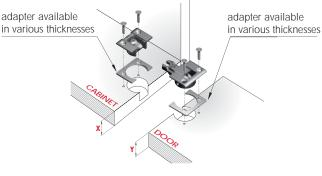
43

Overcrossing 90° door opening angle, it negatively effects the Kimana hinges.

	Cabinet (X)		Door (Y)		L1
	16 mm	4 mm	16 mm	2 mm	129
	16 mm	4 mm	19 mm	-	131
Ĭ	18 mm	2 mm	18 mm	-	129
	19 mm	-	16 mm	2 mm	125
Ĭ	19 mm	-	19 mm	-	127
	20 mm	-	20 mm	-	127

For Kimana and adapter details refer to section "HINGES"

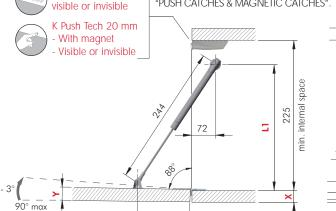
Bracket not available for K12 SYSTEM ADJ



L 244 mm

Magnet K Lock

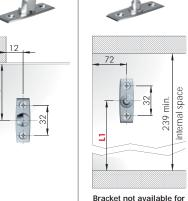
L 164 mm



76

For details refer to section "PUSH CATCHES & MAGNETIC CATCHES".

SCREW FIXING BRACKETS:



Bracket not available for

Opening angle adjustment is possible only with K12 SYSTEM ADJ version.

Overcrossing 90° door opening angle, it negatively effects the Kimana hinges.

Cabinet (X)		Door (Y)		L1
16 mm	4 mm	16 mm	2 mm	208
16 mm	4 mm	19 mm	-	210
18 mm	2 mm	18 mm	-	208
19 mm	-	16 mm	2 mm	204
19 mm	-	19 mm	-	206
20 mm	-	20 mm	-	206

For Kimana and adapter details refer to section "HINGES".

