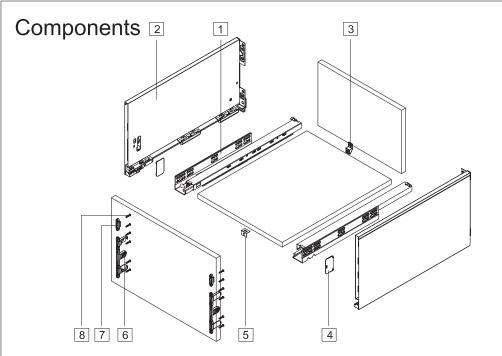
StrongMax

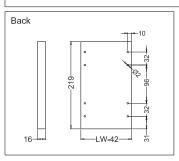


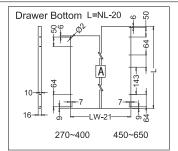


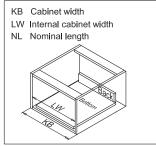
1.Cabinet profiles: L/R	
2.249 Drawer profiles: L/R	
Back fixing(for wide drawer)	
4.Side cover plate	
5. Bottom fixing(for wide drawer)	
6.185 Front fixing-brackets	
7.249 Front fixing-brackets	
8. Front fixing-brackets screw (Ø4x17)	

1	ominal ngth	Internal drawer length	Min.installation length of drawer
27	70mm	244mm	275mm
30	00mm	274mm	305mm
35	50mm	324mm	355mm
40	00mm	374mm	405mm
45	50mm	424mm	455mm
50	00mm	474mm	505mm
55	50mm	524mm	555mm
60	00mm	574mm	605mm
65	50mm	624mm	655mm

Drawer Back and Bottom Dimensions

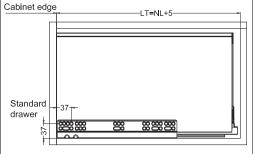




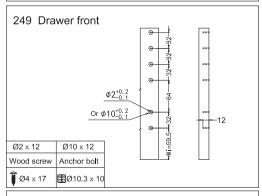


Installation dimensions (mm)

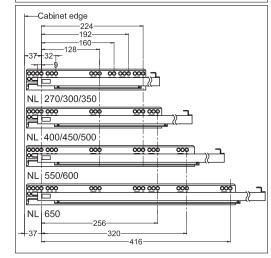
Nominal slide length=NL



Drawer installation dimensions (mm)

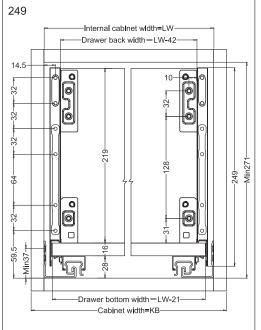


Screw positions of the sides



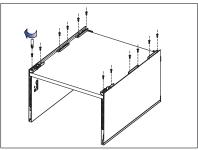
Drawer installation dimensions (mm)

LW=Internal cabinet width

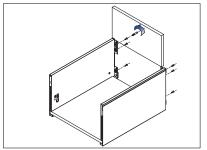


Asembly, Removal and Adjustment

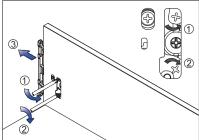
Drawer assembly



Bottom assembly

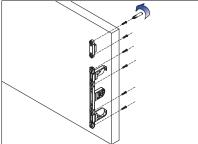


Back assembly

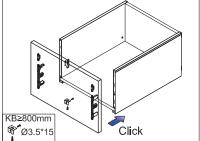


Front bracket release

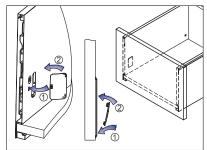




Front bracket assembly



Front assembly

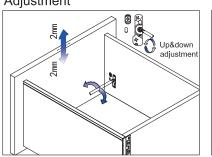


Inside Wall Cover assembly

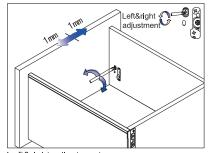




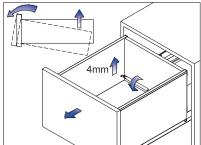
Adjustment



Up&down adjustment




Left&right adjustment

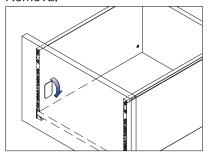




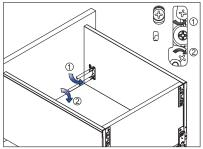
Front slope angle adjustment



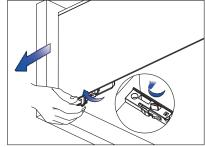
Removal



Tip up the cover and pull out



Removal drawer front



Removal drawer

